Subject: New Skins

Posted by Jim Drago[2] on Wed, 03 Feb 2010 00:40:13 GMT

View Forum Message <> Reply to Message


Hi all

I have 3 sets of new skins completed., minus the Transport and Editor. Here are full res screen captures so you know what you would be staring at for hours. Kerry discovered a new resource editor that allows the panels above the auxes to be skinned, it turns out the old editor was the culprit. These will be uploaded to the Wiki when Kerry can get to it. New instructions will be posted too. The new program is sooo much easier. Click existing BMP click replacement BMP and then OK and move to the next. Then save changes. Only takes a couple of minutes. Here is the new editor, and some eye candy.

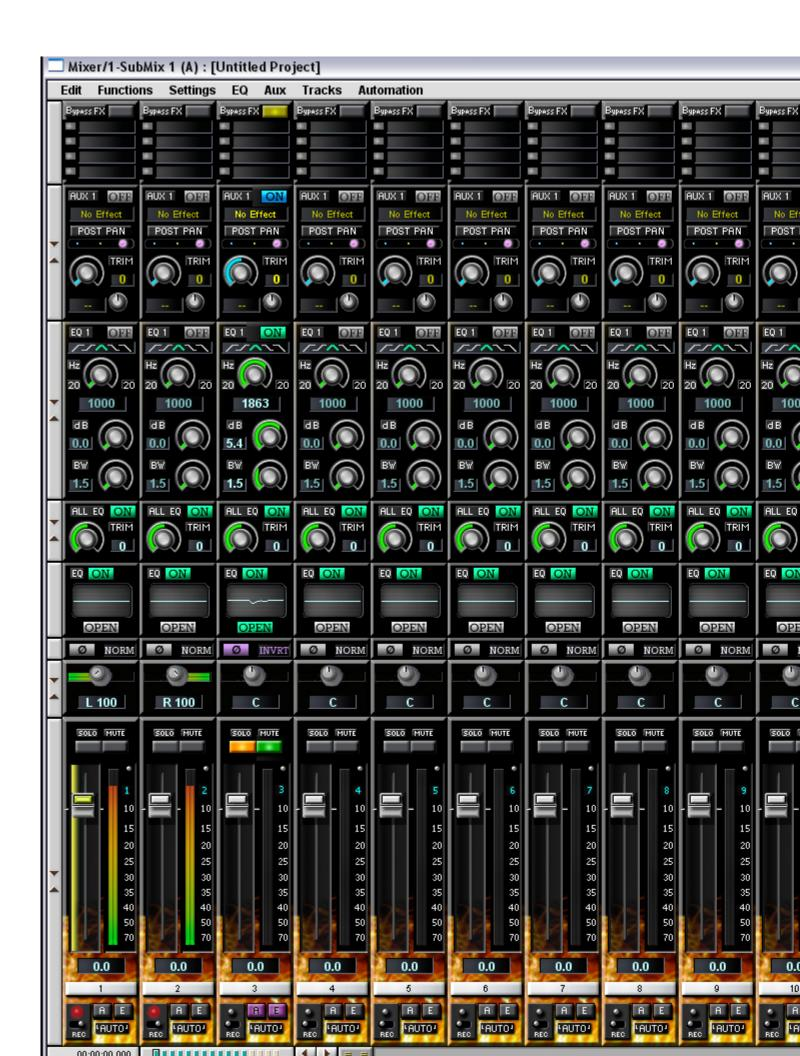
http://www.heaventools.com/rt-how-to-change-icon-in-exe-file .htm

File Attachments


1) Bronze screenshot.jpg, downloaded 415 times



Page 3 of 7 ---- Generated from The PARIS Forums



Page 5 of 7 ---- Generated from The PARIS Forums



Subject: Re: New Skins

Posted by thesandbox1 on Fri, 05 Feb 2010 23:49:46 GMT

View Forum Message <> Reply to Message

love the look of the bronze one.... not sure if anyone has noticed or not but those of you that use xlutop's chainer it has 3 skins and the dark one looks like it goes well with alot of these new paris skins...

http://www.xlutop.com/html/downloads.html

Subject: Re: New Skins

Posted by thesandbox1 on Tue, 09 Feb 2010 00:54:06 GMT

View Forum Message <> Reply to Message

also..whose cat is that???.....is that Edmunds cat in AESSLEEP.bmp?????

Subject: Re: New Skins

Posted by kerryg on Tue, 09 Feb 2010 08:39:49 GMT

View Forum Message <> Reply to Message

I believe that is indeed Edmund's cat. The picture was included as an Easter Egg (was it v 3.0?) and was accessed by a particular combination of commands (I forget which).